# OSPI Special Education

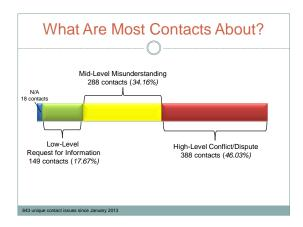
# Special Education Ombuds Report

Special Education Advisory Council (SEAC) February 5, 2014 OSPI – Olympia, WA

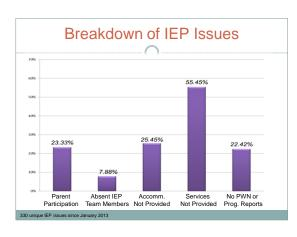
Scott Michael Raub
OSPI Special Education Ombuds

# Who is in Contact with the Ombuds? 82,80% 82,80% 82,80% 905 Parents/Guardians Grandparents, District etc. Administrators Psychologists 84,63% 905 Parents/Guardians School or Grandparents, Administrators Psychologists 8 Caseworkers 843 unique contact issues since January 2013

### Where Do Most Contacts Come From? 96 cont. (3.68%) (11.39%) 33 cont. (3.91%) 189 171 74 cont. 101-114 (8.78%) 309 cont (36.65%) 121 39 cont. (4.63%) 92 cont. 105. (10.91%) 22 cont. (2.61%) 112 65 cont. 82 unknown contacts (9.73%)

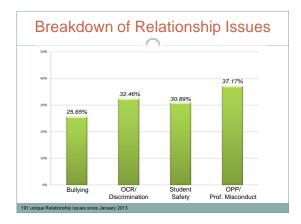






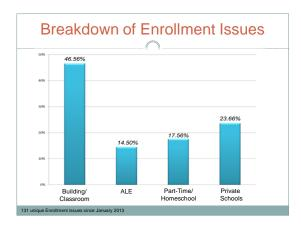
### **IEP Trends**


- SPED Services Not Provided Due to Lack of Available Staff (e.g., Nurses, SPED Teachers)
- Teachers Unwilling to Follow or Unaware of Accommodations within an IEP
- · Poor or Inconsistent Progress Reporting
- Ongoing Problems Scheduling Annual IEP Meetings



### **Relationship Trends**

- Parent Mistrust Due to Problems with Unprofessional Conduct by Specific Teachers/Educators
- Ongoing Student Safety Issues Related to Bullying and Aversive Interventions
- Increase in Concerns from Spanish Speaking Parents Regarding Discrimination





## **Enrollment Trends**

- Changing the Building or School Location for SPED Students without Effective Communication to Parents
- CHOICE Transfer Requests Denied or Rescinded Due to SPED Eligibility or Referral
- Disciplinary Change of Classroom or Location of Services without Consulting IEP Team

Additional Information & Resources	
OSPI's Special Education Guidance for Families http://www.k12.wa.us/SpecialEd/Families/default.aspx     OSPI	
Control of the Contro	And the second of the second o

### **Contact Information**

Thank You!

Scott Michael Raub Special Education Ombudsman scott.raub@k12.wa.us (360) 725-6075